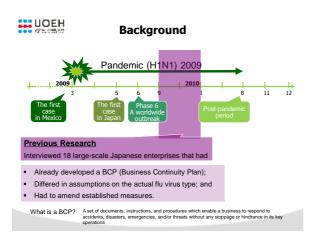
Pandemic (H1N1) 2009 Measures against pandemic (H1N1) 2009 Pandemic (H1N1) 2009 in the Japanese workplace: Follow-up surveys in large-scale enterprises Worldwide outbreak About Tomohiro Ishimaru, MD Began in March 2009; spread globally and continued until August 2010 Pandemic Occupational Health Training Center, (H1N1) Global infection rate of 11% to 21% University of Occupational and Environmental Health, Japan 2009 Kelly H, Peck HA, Laurie KL, et al. The age-specific cumulative incidence of infection with pandemic influenza H1N1 2009 was similar in various countries prior to vaccination. PLoS ONE 2011 Aug 5;6(8) Email : ishimaru@med.uoeh-u.ac.jp Pathogenicity UOEH Mild/Like a seasonal flu But severe illness and death in some cases, particularly in more vulnerable groups

💶 UOEH

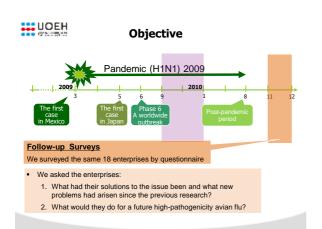



18 Japanese large-scale enterprises

	No.	Type of Industry	Consolidated Sales (US \$ Billion)	Number o Employee
	1	Insurance Carrier	212	20,859
	2	Construction Machinery	221	41,059
	3	Electric & Other Services	269	16,645
	4	Electric & Other Services	178	19,768
	5	Gas & Other Services	18	3,838
	6	General Building Contractors	198	12,188
	7	General Traders	1,193	40,026
	8	Grocery Stores	46	13,386
	9	Pharmaceutical Preparations	459	94,000
	10	MFR Chemicals & Allied Products	74	11,237
	11	MFR Chemicals & Allied Products	172	25,085
	12	MFR Chemicals & Allied Products	40	5,972
	13	MFR Electrical Equipment	54	27,303
	14	MFR Instruments Related Products	118	36,503
	15	Personal Credit Institutions	41	4,061
	16	Petroleum Refining	4,773	83,600
	17	Primary Metal Industries	154	23,674
	18	Process Control Instruments	26	8,261

Features

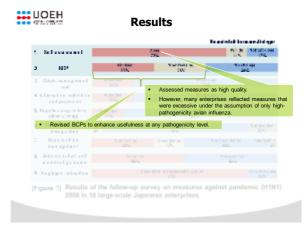
- Global companies
- Worldwide offices, factories, supply chains, and subsidiary companies
- Different industries
- Consolidated sales: between US\$ 18 and 4,773 billion per annum
- Number of employees:
 - between 3,838 and 94,000







LOEH Results In a district for a section get t. Self-server and 🛛 ALL SHUCKER 105 Back Northeast at No di Linge Secto 2 822 1 Distance proved the data and 200 to dia set Information policylics Attended and providen 236 10 (01 we Kappika support on a contract of the support o 10 (01 MH 10-01-001 301 GHO GHI 12% Supply chain management Consider as sponsor a AND DR Administrative and manylestiga times C. Papingen introduce 📒 THE MORE REPORTED FOR HE

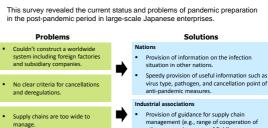
[Figure 1] Results of the follow-up survey on measures against pandemic (H1N1) 2009 in 18 large-scale Japanese enterprises











Discussions

LOEH

Workers have less motivation for infection prevention after the pandemic period.

Provision of guidance for supply chain management (e.g., range of cooperation of other companies, range of field) Enterprises

Continuing education of workers to bolster . their motivation.

Conclusions

- Many large-scale Japanese enterprises have revised or are revising their BCPs to enhance their usefulness at any pathogenicity level in the post-pandemic period.
- But they have still not resolved issues with information collection and information provision from government.
- Nations, industrial associations, and enterprises should correct each deficiency and improve measures against future high-pathogenicity avian flu.

UOEH	Acknowledgemen	its
Chief Researche	Ken Takahashi, MD, PhD Department of Environmental	Epidemiology, UOEH
Members	nbers 1. Occupational Health Training Center, UOEH Takashi Maruyama, MD, PhD Koji Mori, MD, PhD	
	2. Department of Environmenta Teppei Imai, MD, PhD Norihide Nishinoue, MD	I Epidemiology, UOEH Yoshitaka Miyamura, MD Masamichi Uehara, MD
	 Department of Work Systems and Health, UOEH Toshiaki Higashi, MD, PhD Department of Preventive Medicine and Public Health, Kitzazato University Koji Wada, MD, MSC, PhD 	
	atory, al	
	supported by a Health Labour S	
Grant from the I	Ministry of Health, Labour, and W	elfare of Japan

